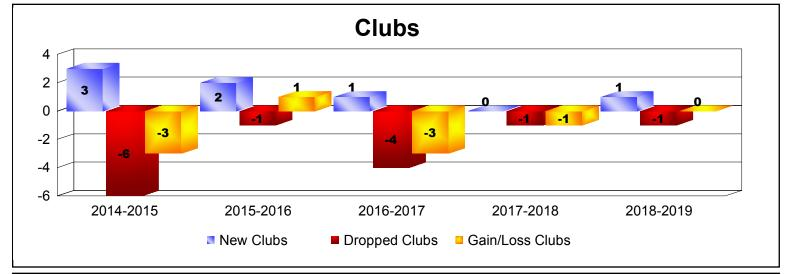
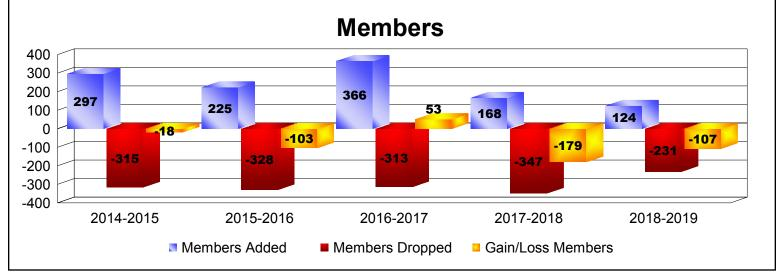
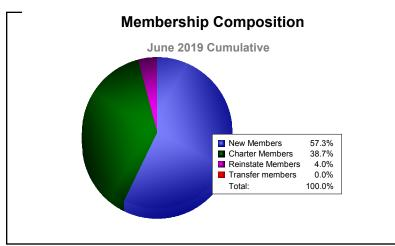
District LA 5

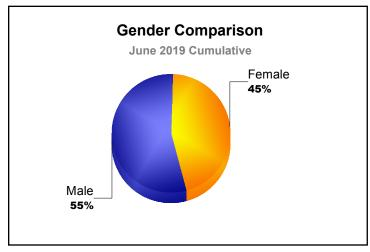
As of June 2019 Cumulative

Year	New Clubs	Dropped Clubs	Gain/ Loss Clubs	New Members	Charter Members	Reinstate Members	Transfer Members	Total Member Added	Total Members Dropped	Gain/ Loss Members
2014-2015	3	-6	-3	213	75	7	2	297	-315	-18
2015-2016	2	-1	1	168	44	9	4	225	-328	-103
2016-2017	1	-4	-3	281	43	40	2	366	-313	53
2017-2018	0	-1	-1	137	24	5	2	168	-347	-179
2018-2019	1	-1	0	71	48	5	0	124	-231	-107
Average	1	-3	-1	174	47	13	2	236	-307	-71









MBR0065 Page 1 of 1 10/3/2019 3:07:39PM